

01 Scan Wristband

- If recognized, patient channel will open
- If not recognized, you will be prompted to Create

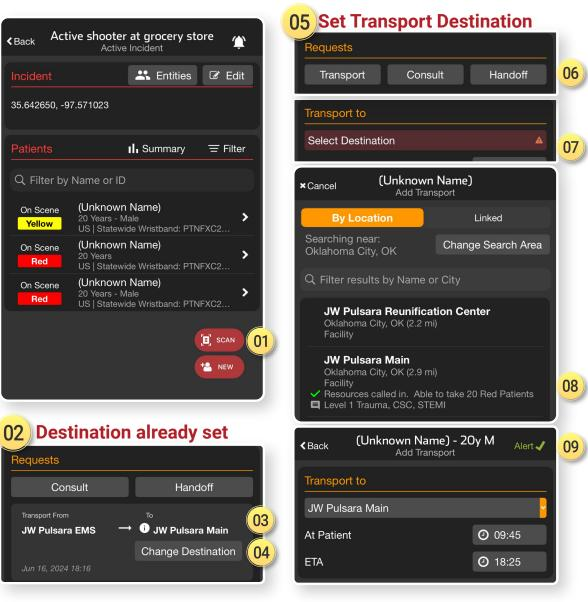
Transport Destination

02 Destination already set

03 Displays assigned receiving facility
 04 Able to Change Destination if appropriate

05 Set Transport Destination

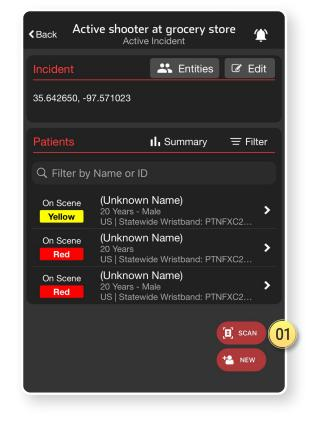
- 06 Transport
- 07) Select Destination
- 08 Select Hospital
- 09 Alert





01 Scan Wristband

- If recognized, patient channel will open
- If not recognized, you will be prompted to Create



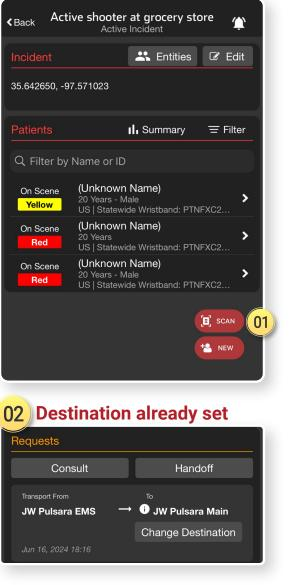


01 Scan Wristband

- If recognized, patient channel will open
- If not recognized, you will be prompted to Create

Transport Destination

02 Destination already set





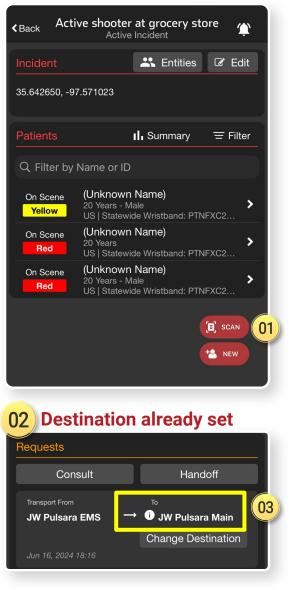
01 Scan Wristband

- If recognized, patient channel will open
- If not recognized, you will be prompted to Create

Transport Destination

02 Destination already set

03 Displays assigned receiving facility





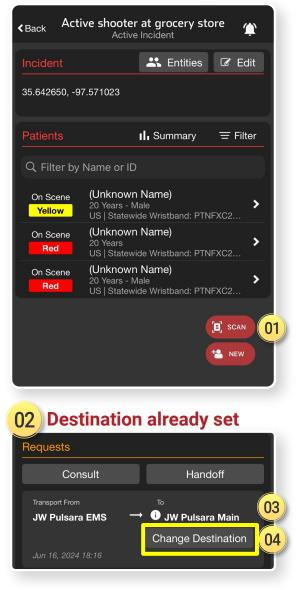
01 Scan Wristband

- If recognized, patient channel will open
- If not recognized, you will be prompted to Create

Transport Destination

02 Destination already set

- 03 Displays assigned receiving facility
- 04) Able to **Change Destination** if appropriate





01 Scan Wristband

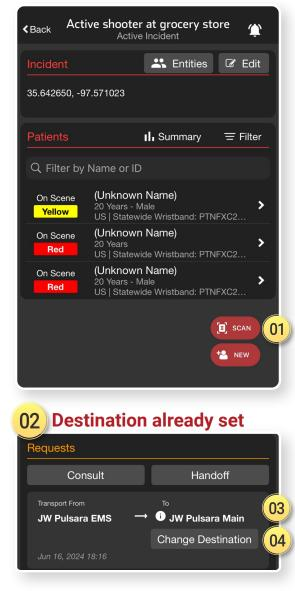
- If recognized, patient channel will open
- If not recognized, you will be prompted to Create

Transport Destination

02 Destination already set

- 03 Displays assigned receiving facility
- 04) Able to **Change Destination** if appropriate

05 Set Transport Destination



05 Set Transport Destination

Requests		
Transport	Consult	Handoff



01 Scan Wristband

- If recognized, patient channel will open
- If not recognized, you will be prompted to Create

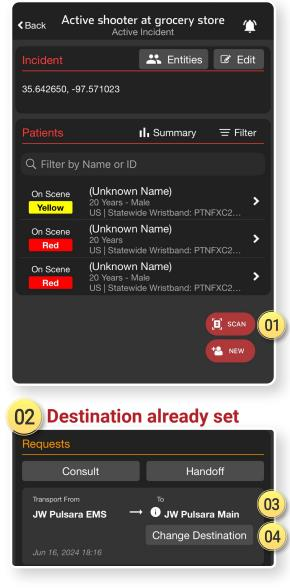
Transport Destination

02 Destination already set

- 03 Displays assigned receiving facility
- 04) Able to **Change Destination** if appropriate

05 Set Transport Destination

06 Transport



05 Set Transport Destination

Requests			
Transport	Consult	Handoff	06



01 Scan Wristband

- If recognized, patient channel will open
- If not recognized, you will be prompted to Create

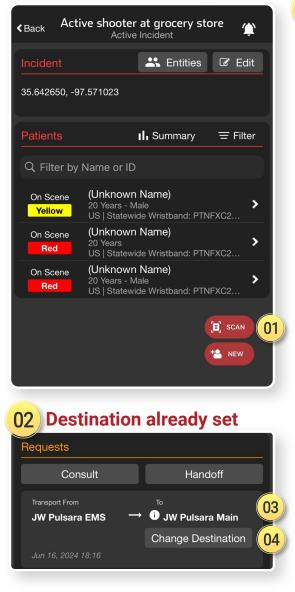
Transport Destination

02 Destination already set

03 Displays assigned receiving facility
 04 Able to Change Destination if appropriate

05 Set Transport Destination

- 06) Transport
- 07 Select Destination



05 Set Transport Destination Requests

Transport	Consult	Handoff	06
Transport to			
Select Destination	on	A	07



01 Scan Wristband

- If recognized, patient channel will open
- If not recognized, you will be prompted to Create

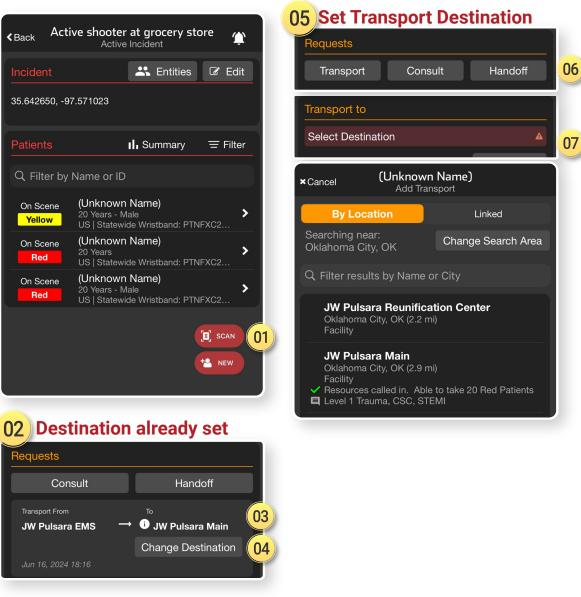
Transport Destination

02 Destination already set

03 Displays assigned receiving facility
 04 Able to Change Destination if appropriate

05 Set Transport Destination

- 06) Transport
- 07 Select Destination





06

07

01 Scan Wristband

- If recognized, patient channel will open
- If not recognized, you will be prompted to Create

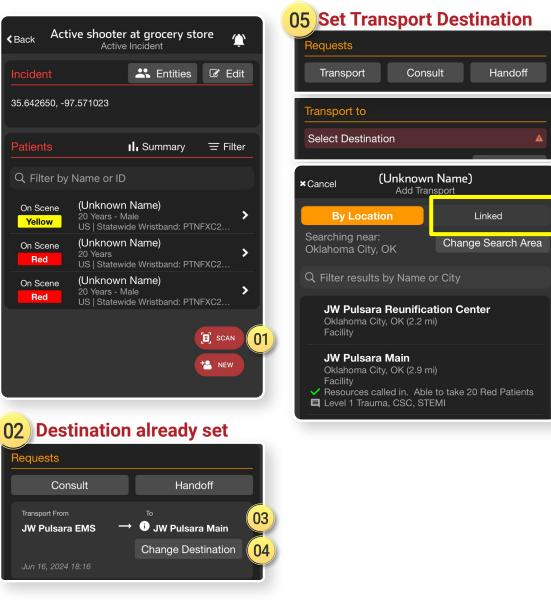
Transport Destination

02 Destination already set

03 Displays assigned receiving facility
 04 Able to Change Destination if appropriate

05 Set Transport Destination

- 06) Transport
- 07 Select Destination





01 Scan Wristband

- If recognized, patient channel will open
- If not recognized, you will be prompted to Create

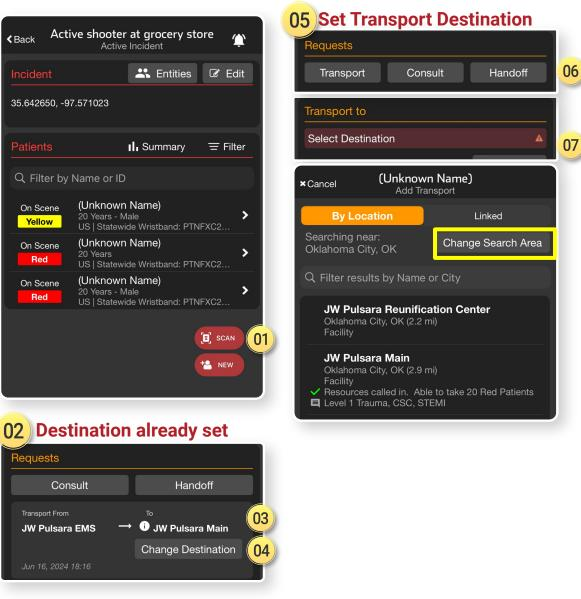
Transport Destination

02 Destination already set

03 Displays assigned receiving facility
 04 Able to Change Destination if appropriate

05 Set Transport Destination

- 06) Transport
- 07 Select Destination





01 Scan Wristband

- If recognized, patient channel will open
- If not recognized, you will be prompted to Create

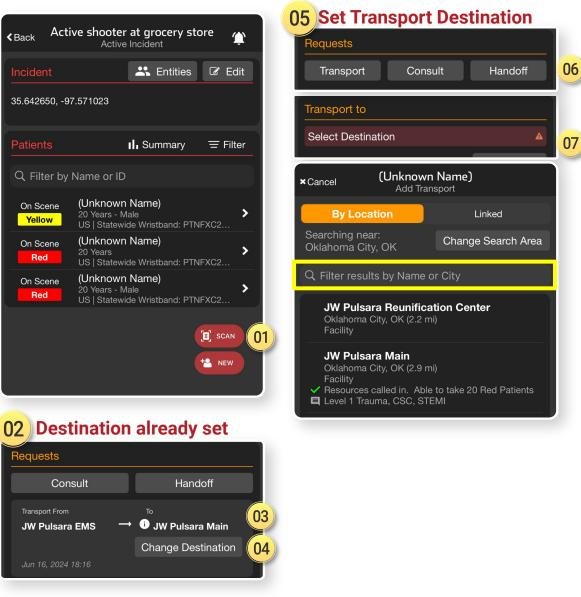
Transport Destination

02 Destination already set

03 Displays assigned receiving facility
 04 Able to Change Destination if appropriate

05 Set Transport Destination

- 06) Transport
- 07 Select Destination





01 Scan Wristband

- If recognized, patient channel will open
- If not recognized, you will be prompted to Create

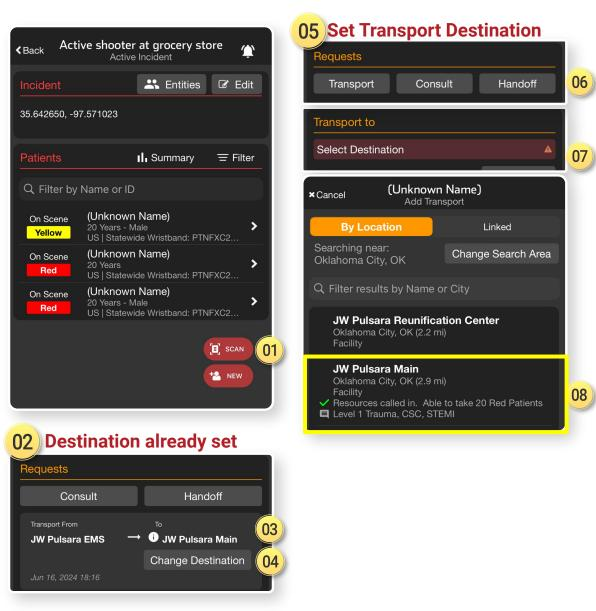
Transport Destination

02 Destination already set

03 Displays assigned receiving facility
 04 Able to Change Destination if appropriate

05 Set Transport Destination

- 06 Transport
- 07) Select Destination
- 08 Select Hospital





01 Scan Wristband

- If recognized, patient channel will open
- If not recognized, you will be prompted to Create

Transport Destination

02 Destination already set

- 03 Displays assigned receiving facility
 04 Able to *Change Destination* if appropriate
- 05 Set Transport Destination
 - 06 Transport
 - 07 Select Destination
 - 08 Select Hospital
 - 09 Alert

