

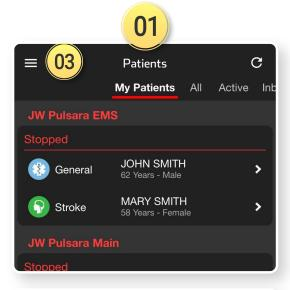
## 01) Patients Screen

- This is what you will use daily
- View your patients under My Patients

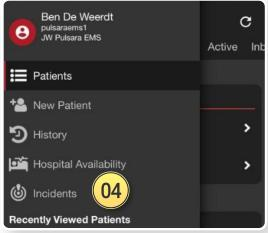
### 02 Incidents Screen

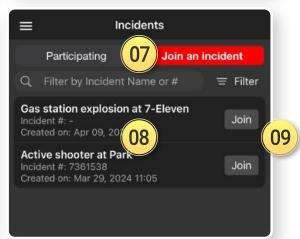
- This screen groups patient channels under one Incident
- Offers additional Incident functionality and workflows
- To open, tap the 03 Navigation Menu, then tap 04 Incidents

- 05) Participating shows Incidents you have joined
- 06) Tap incident to open
- 07) Join an Incident shows other Incidents in your area
- 08 Nearby Incidents
- 09) Tap **Join** to join an Incident



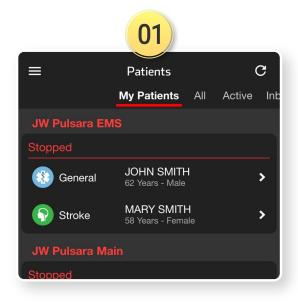








- 01) Patients Screen
  - This is what you will use daily
  - View your patients under *My Patients*

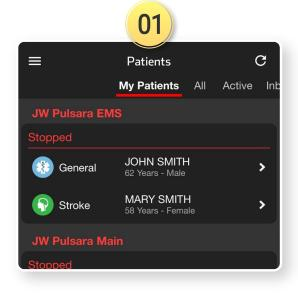




## 01) Patients Screen

- This is what you will use daily
- View your patients under My Patients

- This screen groups patient channels under one Incident
- Offers additional Incident functionality and workflows



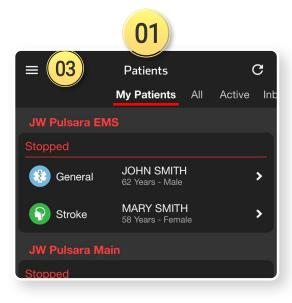




## 01 Patients Screen

- This is what you will use daily
- View your patients under My Patients

- This screen groups patient channels under one Incident
- Offers additional Incident functionality and workflows
- To open, tap the 03 Navigation Menu

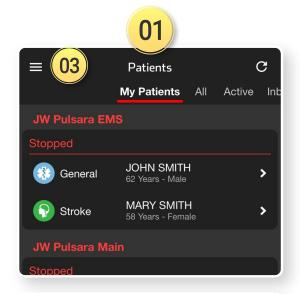


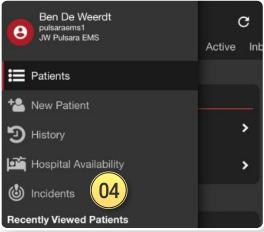


## 01) Patients Screen

- This is what you will use daily
- View your patients under My Patients

- This screen groups patient channels under one Incident
- Offers additional Incident functionality and workflows
- To open, tap the 03 Navigation Menu, then tap 04 Incidents



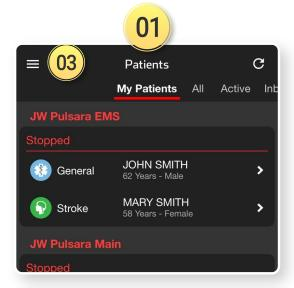




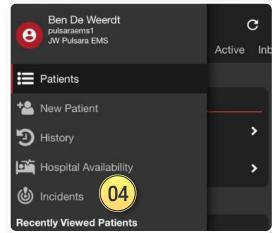
## 01 Patients Screen

- This is what you will use daily
- View your patients under My Patients

- This screen groups patient channels under one Incident
- Offers additional Incident functionality and workflows
- To open, tap the 03 Navigation Menu, then tap 04 Incidents







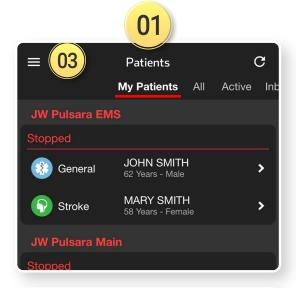


## 01 Patients Screen

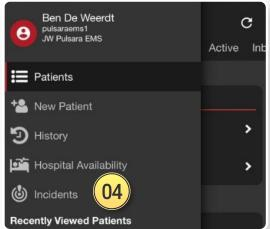
- This is what you will use daily
- View your patients under My Patients

### 02 Incidents Screen

- This screen groups patient channels under one Incident
- Offers additional Incident functionality and workflows
- To open, tap the 03 Navigation Menu, then tap 04 Incidents









## 01) Patients Screen

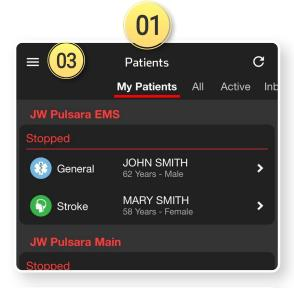
- This is what you will use daily
- View your patients under My Patients

### 02 Incidents Screen

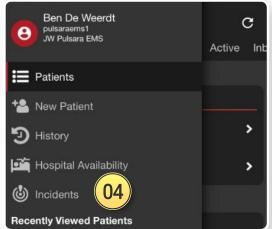
- This screen groups patient channels under one Incident
- Offers additional Incident functionality and workflows
- To open, tap the 03 Navigation Menu, then tap 04 Incidents

### **Identify and Work within Correct Incident**

05) Participating shows Incidents you have joined










### 01) Patients Screen

- This is what you will use daily
- View your patients under My Patients

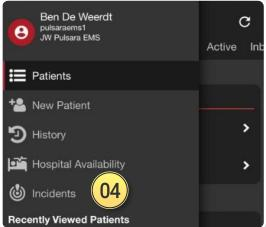
### 02 Incidents Screen

- This screen groups patient channels under one Incident
- Offers additional Incident functionality and workflows
- To open, tap the 03 Navigation Menu, then tap 04 Incidents

- 05) Participating shows Incidents you have joined
- 06) Tap incident to open









### 01) Patients Screen

- This is what you will use daily
- View your patients under My Patients

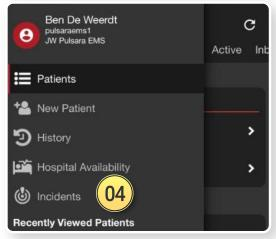
### 02 Incidents Screen

- This screen groups patient channels under one Incident
- Offers additional Incident functionality and workflows
- To open, tap the 03 Navigation Menu, then tap 04 Incidents

- 05) Participating shows Incidents you have joined
- 06) Tap incident to open
- 07) Join an Incident shows other Incidents in your area
- 08 Nearby Incidents











## 01) Patients Screen

- This is what you will use daily
- View your patients under My Patients

### 02 Incidents Screen

- This screen groups patient channels under one Incident
- Offers additional Incident functionality and workflows
- To open, tap the 03 Navigation Menu, then tap 04 Incidents

- 05) Participating shows Incidents you have joined
- 06 Tap incident to open
- 07) Join an Incident shows other Incidents in your area
- 08 Nearby Incidents
- 09) Tap **Join** to join an Incident

